

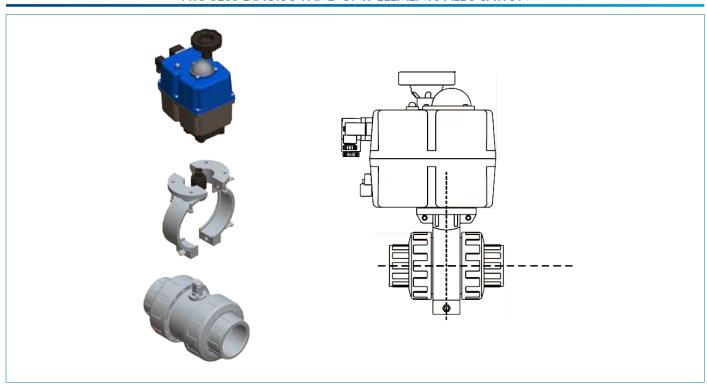
Assembly of a Motorized Control Valve Unit







PROCESS DIAGRAM AND UNIT ELEMENTS ALLOCATION











INTRODUCTION

Industry is quite broad and has many fields, although they have similarities in the use of certain devices, as for example the motorized control valves. These valves use a motor as an actuator designed for discontinuous operations.

One of the most common devices at industrial level is the motorized control valve that allows for pressure regulation, flow rate regulation or even the complete shut-off of a pipe by restricting the flow passage. This type of device is used in the industry when a very low pressure drop in the fluid is sought and it is intended to reduce the risks of leakage.

The seat is displaced by a threaded spindle and seals the duct of the valve.

It can be used for different types of fluids, more or less viscous, air or fluids with suspended particles.

The Assembly of a Motorized Control Valve Unit, "AMCV", is a globe valve with bellows designed for the study of the assembly, replacement of damaged components, repair and testing of the device by up to three students at the same time.

GENERAL DESCRIPTION

The Assembly of a Motorized Control Valve Unit, "AMCV", is a ball motorized control valve with bellows supplied in a carrying case that also includes a manual with two-dimensional plans, drawing of individual parts and drawing of the whole unit, the main parts list and the regulations related to the manufacturing materials. The unit is supplied with a specific set of tools for the valve.

The valve includes a body made of anti-corrosive polyamide. The valve has a multi-voltage reversible electric actuator, its torque control is electronic and torque limiting. In addition, it has automatic / manual selector, with emergency manual control.

It includes a set of gaskets, bolts and nuts with their corresponding identification. The gasket is made of graphite and the guide is made of carbon steel. The shaft is made of stainless steel. This unit allows the student to gain knowledge about the installation of a valve and about the mounting and breaking up of this type of devices. It also guides the student in the knowledge of the different elements of the valve, the gland sealing method, the function of the gaskets and the testing of this type of devices. At the same time, it allows for studying and understanding industrial plans, together with the identification of the components in an industrial drawing. Additionally, the unit is supplied with a manual pump and two flange connections to perform the corresponding leak test.

SPECIFICATIONS

Carrying case made of aluminum.

Main metal elements made of stainless steel.

Shut-off valve with clamp connections:

DN 25.

PN 16.

Cv: 48.3 GPM.

Kv: 690 I/min.

Body and cover made of anticorrosive polyamide.

Leak test set:

Manual pump.

Manometer.

Flange connections.

Assembly and disassembly tools set:

Tool case with several compartments.

Box with spare nuts and bolts (screws, nuts, washers and pins).

Four combination wrenches.

Adjustable wrench.

Soft face hammer.

Cylindrical punch.

Two spare seals.

Manuals: This unit is supplied with the following manuals: Required Services, Assembly and Installation, Starting-up, Safety, Maintenance & Practices Manuals.

2

www.edibon.com

EXERCISES AND PRACTICAL POSSIBILITIES

- 1.- Identification of the valve in an industrial diagram. Introduction to industrial plans understanding (PFD and P&ID).
- 2.- Identification of the industrial components in an industrial drawing (plan of the whole, the individual parts and exploded view).
- 3.- Identification of the main components of a motorized control valve: gaskets, guide, seat, etc.
- 4.- Operation of a motorized control valve.
- 5.- Study of the tightness with the gland sealing principle.
- 6.- Study and assembly of a motorized control valve.

7.- Study and understanding of the maintenance of a valve. Replacement of the main components, repair and disassembly.

Additional practical possibilities:

8.- Leak test.

DIMENSIONS AND WEIGHTS

AMCV:

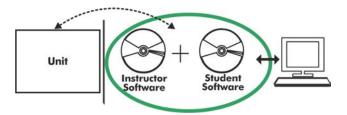
-Dimensions of the case: $150 \times 445 \times 310$ mm approx. (5.90 x 17.51 x 12.20 inches approx.)

-Dimensions of the assembled valve: $200 \times 217 \text{ mm}$ approx. (7.87 x 8.54 inches approx.)

-Weight: 5 Kg approx. (11 pounds approx.)

3 www.edibon.com

AMCV/ICAI. Interactive Computer Aided Instruction Software System:



With no physical connection between unit and computer, this complete software package consists of an Instructor Software (EDIBON Classroom Manager -ECM-SOF) totally integrated with the Student Software (EDIBON Student Labsoft -ESL-SOF). Both are interconnected so that the teacher knows at any moment what is the theoretical and practical knowledge of the students.

Instructor Software

- ECM-SOF. EDIBON Classroom Manager (Instructor Software).

ECM-SOF is the application that allows the Instructor to register students, manage and assign tasks for workgroups, create own content to carry out Practical Exercises, choose one of the evaluation methods to check the Student knowledge and monitor the progression related to the planned tasks for individual students, workgroups, units, etc... so the teacher can know in real time the level of understanding of any student in the classroom.

Innovative features:

- User Data Base Management.
- Administration and assignment of Workgroup, Task and Training sessions.
- Creation and Integration of Practical Exercises and Multimedia Resources.
- Custom Design of Evaluation Methods.
- Creation and assignment of Formulas & Equations.
- Equation System Solver Engine.
- Updatable Contents.
- Report generation, User Progression Monitoring and Statistics.



ETTE. EDIBON Training Test & Exam Program Package - Main Screen with Numeric Result Question



ECM-SOF. EDIBON Classroom Manager (Instructor Software)
Application Main Screen



ECAL. EDIBON Calculations Program Package - Formula Editor Screen



ERS. EDIBON Results & Statistics Program Package - Student Scores Histogram

Student Software

- ESL-SOF. EDIBON Student Labsoft (Student Software).

ESL-SOF is the application addressed to the Students that helps them to understand theoretical concepts by means of practical exercises and to prove their knowledge and progression by performing tests and calculations in addition to Multimedia Resources. Default planned tasks and an Open workgroup are provided by EDIBON to allow the students start working from the first session. Reports and statistics are available to know their progression at any time, as well as explanations for every exercise to reinforce the theoretically acquired technical knowledge.

Innovative features:

- Student Log-In & Self-Registration.
- · Existing Tasks checking & Monitoring.
- Default contents & scheduled tasks available to be used from the first session.
- Practical Exercises accomplishment by following the Manual provided by EDIBON.
- Evaluation Methods to prove your knowledge and progression.
- Test self-correction.
- Calculations computing and plotting.
- Equation System Solver Engine.
- User Monitoring Learning & Printable Reports.
- Multimedia-Supported auxiliary resources.

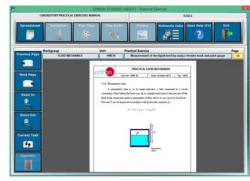
For more information see ICAI catalogue. Click on the following link: www.edibon.com/en/files/expansion/ICAI/catalog



ERS. EDIBON Results & Statistics Program Package - Question Explanation



ESL-SOF. EDIBON Student LabSoft (Student Software)
Application Main Screen



EPE. EDIBON Practical Exercise Program Package Main Screen



ECAL. EDIBON Calculations Program Package Main Screen

* Specifications subject to change without previous notice, due to the convenience of improvement of the product.



C/ Julio Cervera, 10-12-14. Móstoles Tecnológico. 28935 MÓSTOLES. (Madrid). ESPAÑA - SPAIN. Tel.: 34-91-6199363 Fax: 34-91-6198647

E-mail: edibon@edibon.com Web: www.edibon.com

Edition: ED01/18 Date: April/2018